



RTS Commercial Play

Company Profile

About RTS

RTS Play is a manufacturer/distributor of high quality play components. With over 35 years experience in the playground industry we have exceptionally high standards, unique designs and commitment to safety. We pride ourselves with developing long-standing supplier and customer relationships, providing the most innovative products through quality, service and competitive pricing.

RTS Play's parent company, RTS Companies Inc. is an ISO 9001:2008 certified company. RTS Companies Inc. is a leading manufacturer of plastic playground components across North America.

Safety must come first. All RTS Play's equipment is manufactured to comply with the most current CSA and ASTM standards. RTS Play is a member in good standing with IPEMA, the International Play Equipment Manufacturers Association. Testing and validation is an ongoing process as existing, modified and new products are continuously being tested and certified.

All efforts are made to use the best material and processes available to maximize the longevity of our products. Our molded products are manufactured on computer directed machines using polyethylene resin with the highest UV package in the industry.

We are committed to providing our customers with the highest quality, most durable play equipment backed by an extensive warranty, qualified sales and engineering team and dedication to customer service.

Products and Services

- Drawings and Specifications
- Quality Control Quality Assurance
- Molded-in Inserts and Graphics
- Assembly
- Spin Welding
- U.L., U.N., C.S.A. Certification



RTS Commercial Play

Table of Contents

Page 2-5	Company Profile
Page 6-12	Tube Components
Page 13	Vessels & Unions
Page 14-19	Slides
Page 20	Roofs
Page 21	Platforms
Page 22	Climbers
Page 23	Custom Signs
Page 24	Accessory Components
Page 25	Commercial Hardware
Page 26	Borders
Page 27	Landscape Rocks



RTS Commercial Play

Quality and Service

Component Orders

Please refer to the part number and color number shown on the price list. Designation by part and colour number on your purchase order will help minimize confusion and assure your order is filled properly.

Example: Part No. 7510-030000-01-00 designates a Red 30" x 30 deg Elbow Material

Color

Product

Orders may be sent via:

Mail:

RTS Companies US Inc. 2900 Industrial Park Drive Austinburg, Ohio USA 44010-0183 RTS Companies Inc. 1027 Industrial Place St. Clements, Ontario Canada N0B 2M0

Phone:

1.888.641.3077 (USA) | 1.800.663.2803 (Canada)

Email:

info@rtsplay.com

Fax:

1.519.699.0027

Please include your desired shipping date, contact person and telephone number should we have any questions.

Terms of Sale

All sales are Net 30 days, Austinburg, Ohio or St. Clements, Ontario subject to RTS Standard Terms and Conditions.

Establishment of account on or above terms is subject to verification of credit. A credit application will be forwarded to you upon request. Credit verification usually requires one week.

R T S

RTS Commercial Play

2021 Color Selection Chart - Effective Jan. 1st, 2021


RTS Standard Colors

RTS Standard Colors comprise our "in-stock" inventory program. Components, unless otherwise noted are available in Standard Colors.



RTS Secondary Colors


RTS Secondary Colors are available on orders with a minimum of 10 pieces of the same color per order. Smaller orders are subject to review and additional surcharges may apply. Please contact RTS customer service for details or to receive a quote.





24" Tube Components

Straight Tubes



24" Diameter Components

Straight Tube

Dimensions: 24" x 86"

Part No. 7505-52486T-XX-00

Entry Panels

24" dia. Entry Panel

Dimensions: 40.5" x 40.5" x 3" Part No. 7500-024000-XX-00

24" dia. x 3" Flat Entry Panel

Dimensions: 31" x 39" x 3" Part No. 7500-024003-XX-00

Elbows


24" x 30" Elbow

Dimensions: 24" dia. x 30" degree Part No. 7510-024000-XX-00



30" Tube Components

Straight Tubes



30" Diameter Components

Single Bell Straight Tube Dimensions: 30" dia. x 48 Part No. 7505-030048-XX-00

Single Bell Straight Tube

Dimensions: 30" dia. x 72 1/4" Part No. 7505-030072-XX-00

Double Bell Straight Tube

Dimensions: 30" dia. x 96 Part No. 7505-030096-XX-00

Entry Panels

30" dia. x 3" Flat Entry Panel - Bell End

Dimensions: 41" X 43" X 3" Part No. 7500-030003-XX-00



30" dia. x 3" Flat Entry Panel - Non Bell End

Dimensions: 41" X 43" X 3" Part No. 7500-03004T-XX-00



Dimensions: 41" X 41" X 7" Part No. 7500-030000-XX-00



Tube Components

Elbows

30" Diameter Components




45 deg Long Sweep Elbow

Dimensions: 30" dia. x 45 degree Part No. 7520-030000-XX-00



30 deg Elbow

Dimensions: 30" dia. x 30 degree Part No. 7510-030000-XX-00



90 deg Elbow


Dimensions: 30" dia. x 90 degree Part No. 7525-030000-XX-00



Tube Components

Elbows





112 deg Elbow

Dimensions: 30" dia. x 112 degree Part No. 7530-030000-XX-00



Longsweep Elbow

Dimensions: 30" dia. x 30 degree Part No. 7515-030000-XX-00



30" dia. Exit Chute

Dimensions: 30" dia. x 41" Part No. 7535-030000-XX-00

RTS

Tube Components


Custom Tubes



30" Diameter Crawl Tube Assemblies

Dimensions: 30" dia. x 36" Part No. 7701-930003-XX-XX Dimensions: 30" dia. x 48" Part No. 7701-930004-XX-XX Dimensions: 30" dia. x 60" Part No. 7701-930005-XX-XX






RTS

Tube Components

Tube Accessories


30" Diameter Components



T-Tube

Dimensions: 30" dia.

Part No. 7540-030003-XX-00



4-Way Intersection

Dimensions: 30" dia.


Part No. 7540-030004-XX-00



Curved Tube Flange

Dimensions: 30" dia.

Part No. 7545-030002-XX-00



End Cap

Dimensions: 30" dia.

Part No. 7555-000004-XX-00



Tube Components

Tube Accessories



Junction Box w/ Bell Top

Dimensions: 30" dia.

Part No. 7550-030005-XX-00



Junction Box Flange

Dimensions: 30" dia.

Part No. 7545-030001-XX-00 * Sold as a set of 3 only



30" Junction Box

Dimensions: 30" dia.

Part No. 7550-030004-XX-00



3-Way Junction Box


Dimensions: 30" dia.

Part No. 7550-030003-XX-00

RTS


Unions & Vessels

Unions



Tube Diameter Spherical Union


Dimensions: 30 ^{3/4}" dia. Part No. 7565-030002-XX-00



Tank Vessel Union

Dimensions: 30 3/4" dia. Part No. 7565-030001-XX-00 * Sold as a set of 2 only

Vessels



Spherical Vessel

Dimensions: 48" dia. w/ 30" flange Part No. 7570-048000-XX-00





6' Flare Spiral Slide



A. Flare Spiral Slide

B. Flare Spiral Hood

C. Flare Spiral Side Entry Panel

D. Spiral Slide Deck Support

E. Spiral Slide Centre Pole

F. Hardware Kit

G. Flared Slide Universal Foot Buck Part No. 6510-00024K-00-00

Part No. 7042-06102T-XX-00

Part No. 7042-06103T-XX-00

Part No. 6510-000016-77-00 (recommended deck support)

Part No. 6005-045012-99-25

Part No. 7042-76200K-00-00

Part No. 7042-76200A-XX-00 (Includes hood, post and hardware)

(sold individually- requires 2 per slide)

(12' sold unpainted)





Flare Slides



Flare Tiple Rail Slide

Dime 2' - 4' Deck Height Pr 1-004101-XX-00*



Flared Double Bed Slide Foot Buck Part No. 6510-00034K-00-00 *Requires 2 Foot Bucks



Flare Triple Rail Wave Slide

Dimensi s: 5' Deck Height Part 2-005101-XX-00*



Flared Double Bed Slide Foot Buck Part No. 6510-00034K-00-00 *Requires 2 Foot Bucks





Flare Slides



Flare Extra Wide Slide

Dimensions: 3' Deck Height Part No. 7061-003101-XX-00



Flared Slide Universal Foot Buck Part No. 6510-00024K-00-00

Flare Straight Slide

Dimensions: 5' Deck Height Part No. 7007-005101-XX-00





Flared Slide Universal Foot Buck Part No. 6510-00024K-00-00



Flared Slide Mid Support Part No. 6510-00028K-00-00



Dimo Deck Height P 2-004101-XX-00



ensions: 6' Deck Height art No. 7012-006101-XX-00



Flared Slide Mid Support Part No. 6510-00028K-00-00



Flared Slide Universal Foot Buck Part No. 6510-00024K-00-00





Misc. Slides



Triple Rail Straight Slide

Dimensions: 3' - 4' Deck Height Part No. 7016-003101-XX-00*



Double Slide Foot Buck Part No. 6510-00034K-00-00 *Requires 2 Foot Bucks

90° Curve Slides



36" High 90° Curved Slide

Dimensions: 36" x 90 degrees Part No. 7037-03101T-XX-00



Flared Slide Universal Foot Buck Part No. 6510-00024K-00-00





Slide Hoods



Single Slide Hood

Dimensions: 39 ^{1/2}" x 45" Part No. 7100-000101-XX-00



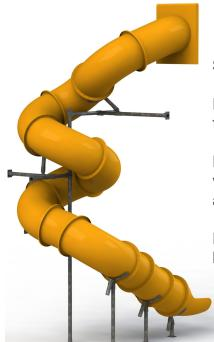
Triple Rail Slide Hood

Dimensions: 42 ^{1/4}" x 41" Part No. 7105-000101-XX-00

Tube Slides



Custom Tube Slides



Sometimes your projects call for unique twists on traditional tube slides.

RTS Companies has proudly designed hundreds of custom tube slides for commercial and residential applications across North America.

Never duplicated, our custom tube slides are made to fit your specs, with ongoing support from our team of engineers and project managers along the way.

RTS Slides have been installed in adventure centres, in homes, on boats, in pools and throughout playgrounds across North America.

Standard Tube Slides



Standard Dimensions:

30" Diameter x 48" Straight 30" Diameter x 60" Straight 30" Diameter x 72" Straight

30" Diameter x 96" Straight

Part No. 7705-030104-XX-XX

Part No. 7705-030105-XX-XX

Part No. 7705-030106-XX-XX Part No. 7705-930008-XX-XX



Unique & Traditional

One Piece Ribbed Hex Roof

Dimensions: 8' x 8'

Part No. 7317-000101-XX-00





Traditional Ribbed Roof

Single Wall
Dimensions:

0" x 60" x 25.5

Double Wall
Dimensions:

60" x 60" x 25.5

Part No. Part No.


7300-000002-XX-00 7305-000002-XX-00

Traditional Shingle Roof

Single Wall
Dimensions:
Dimensions:
Dimensions:
48" x 48" x 31.5"

Part No. Part No.

7300-000001-XX-00 7305-000001-XX-00







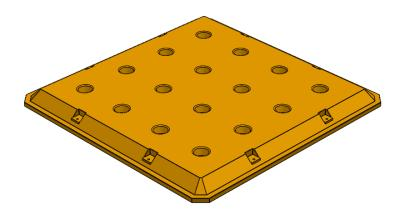


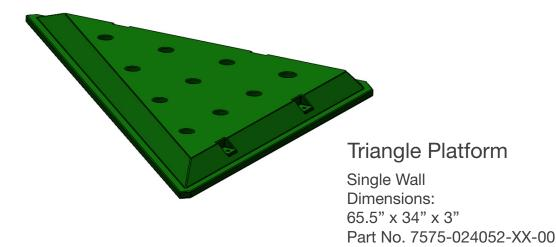


Square & Triangle

Square Platform

Dimensions: 44.5" x 48" x 3" Part No. 7575-048044-XX-00









Rock Climbing Wall



Commercial Rock Climbing Wall

Part No. 7200-006057-5400 Dimensions: 42"W x 57"H x 12"D





Custom Signs

Custom Signs







Custom Park Sign

Recognition 5

√orporate Sign





PMENT



Custor

Age Appropriate Sign

Custom Municipal Sign







Custom Sign



Accessory Components

Accessory Components



Single Pod (Plastic Only)
Part No. 7205-001000-XX-00

Single Pod w/ Foot Buck (Unassembled) Part No. 7205-901100-XX-00



Molded Steering Whe Part No. 7400-000001

Molded Steering Wheel Part No. 7400



Log Roll . 7276-00101T-XX-00

Accessory Panels



Part 20-00-06

Don ware Kit
Part No. 79 3-000006-00-00



Base Frame
Dimensions: 43" x 41"
Part No. 7800-000002-XX-00



XO Spinner (Bag of 9) Part No. 7401-000001-XX-XX



Commercial Hardware

Hardware



Tube Joint Set Part No. 7995-000010-00-00



Saddle - Black Only 30" Part No. 6510-00008Z-80-00



Standard Saddle Mounting Hardware Kit Part No. 7995-000011-00-00



Panel Joint Kit
Part No. 7995-000012-00-00



RockLock Wall System

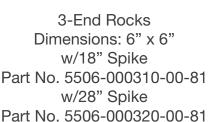
Build it in minutes - looks like real stone!

- ROCK
 LOCK
 WALLSYSTEM
- Wall height options: 10" or double stacked 20"
- Durable, granite-look plastic with secondary finish
- Each module weighs only 9 pounds
- 10 year UV stabilized HDPE

Straight w/ One 28" Spike Dimensions: 48" x 10" Part No. 5506-000100-00-00



Curved w/ One 28" Spike Dimensions: 30" x 10" Part No. 5506-000200-00-00



28" Galvanized Spike
Part No. 5506-000103-00-28
18" Galvanized Spike
Part No. 5506-000102-00-99













added stability.

Landscape Rocks Enhance you outdoor landscape with ease using durable rotomolded outdoor Landscape Rocks.



Colours

Grey / Armor Stone

